NATURAL TERRAIN COLLECTION PLATEAU

Dimensions		Technical Data	
Tile Size 500 x 500mm	Total Weight 4500g/m ²	Fire Rating ISO 9239-1 Bfl-S1	
Pile Weight 710g/m ²	Total Thickness 6.5mm	ISO 105 B02 >5	Colour Fastness (Rubbing) ISO 105 x12 4.5
		Antistatic ISO 6356 <2.0 kV Antistatic	Colour Fastness (Water) ISO 105 E01 4.5
Construction		Castor Chair Test EN985/A, continuous us	-
Pile Type 100% Solution Dyed Nylon	Tuft Density <u>+</u> 36 stitches/10cm	Wear Rating BS EN 1307 33 Heavy Contract	
Laying Pattern		Guarantee	

01592 630 030 uksales@duraflor.com



All colours are for illustrative purposes only. If colour choice is critical, please request a sample

DURAFLOR.COM

DURAFLOR



heavy contract carpet tiles







Plateau Grey Vista



PLATEAU

The muted patterns of this range reflect the subtle yet immense character associated with a vast plateau that stretches into the distance.

Part of a larger collection inspired by the Earth's natural terrain, Plateau shares the same rich interwoven shades of greys and beiges as the landscape it reflects.





6338 Plateau Sierra

6332 Plateau Bluff Brown

6335 Plateau Dark Rift





THE NATURAL TERRAIN COLLECTION

Choose your colour bank and see how easily Plateau transitions into a dramatic Escarpment or rolling Tundra as you move between areas, keeping the same colour and luxurious feel.

The sheer elevations create a dramatic crisscross pattern of light and shade.

It is these characteristics that give Escarpment a striking, luxury feel and ensure this range is a real statement on any floor.








Plateau Brickbond

Tundra's blended tones evoke images of a landscape formed by icy grey rivers and rolling treeless hillsides. It is subtle yet distinctive, and brings an air of luxury to any floor.

Create a very distinct look with each range.





Escarpment Brickbond



Tundra Brickbond or Monolithic